Structural Composite Construction Floor Plans



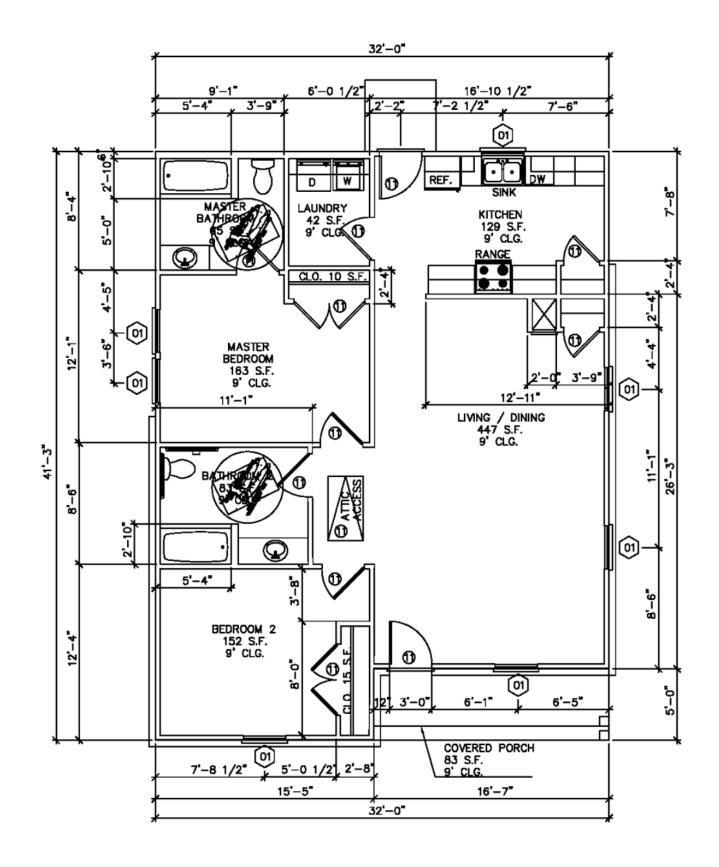


Floor Plan/Exteriors Model 1: 2 Bed / 2 Bath "Willow"



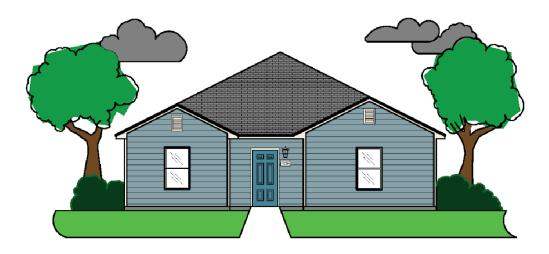


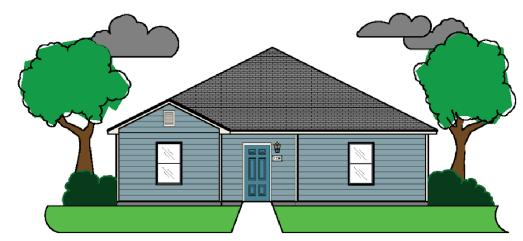


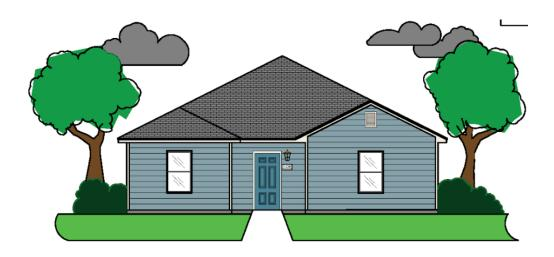


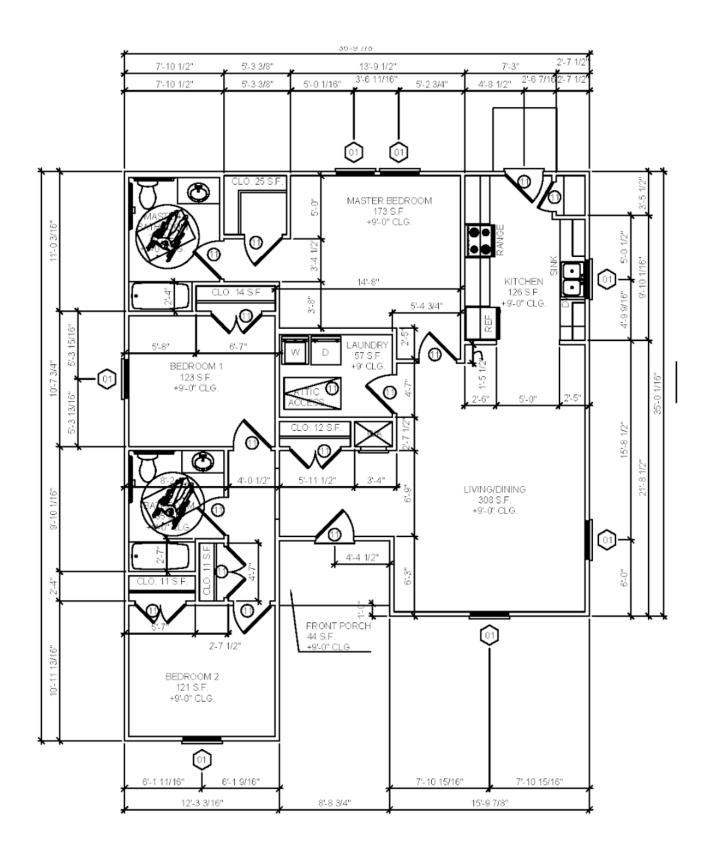
TWO BEDROOM, TWO BATH		
LOCATION	SQUARE FOOTAGE	
FLOOR PLAN	1,237 SQFT	
FRONT PORCH	83 SQFT	
REAR STOOP	25 SQFT	

Floor Plan/Exteriors Model 2: 3 Bed / 2 Bath "Sunflower"





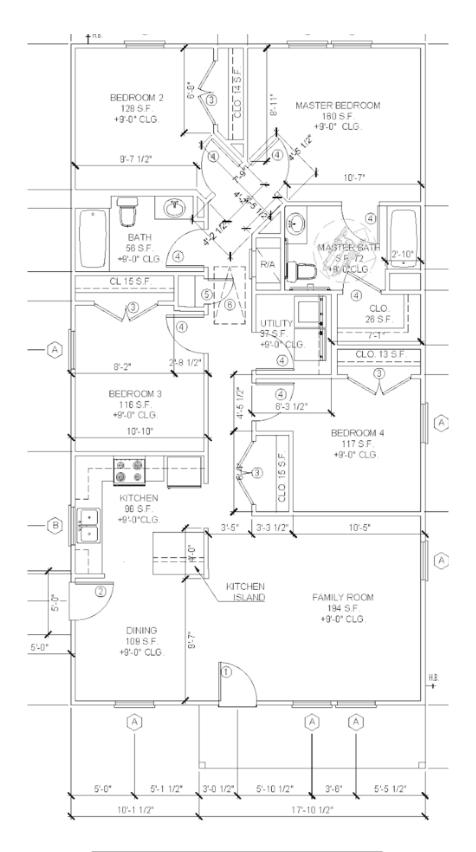




THREE BEDROOM, TWO BATH	
LOCATION	SQUARE FOOTAGE
FLOOR PLAN	1,356 S.F.
FRONT PORCH	44 S.F.
REAR STOOP	25 SQFT

Floor Plan/Exteriors Model 3: 4 Bed / 2 Bath "Roslin"



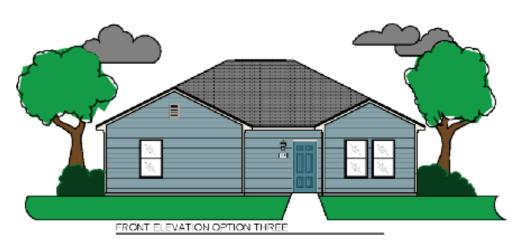


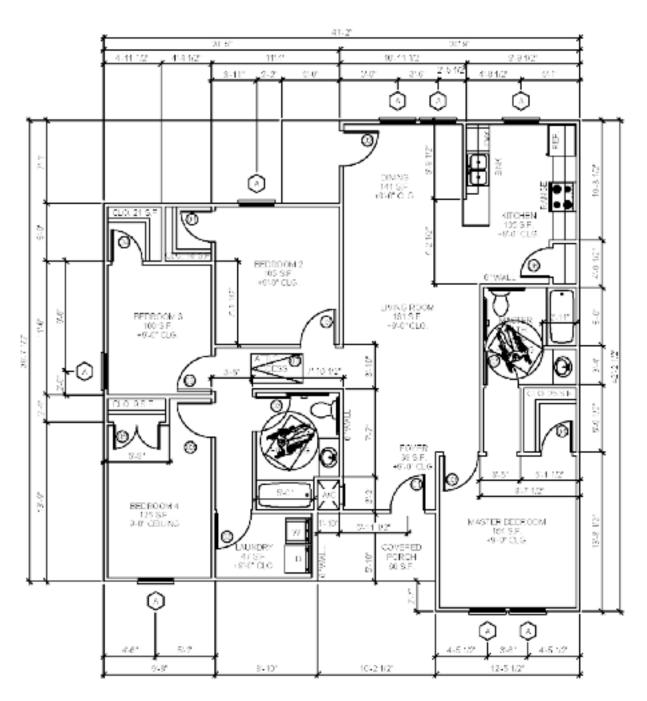
FOUR BEDROOM, TWO BATH		
LOCATION	SQUARE FOOTAGE	
FLOOR PLAN	1,456 SQFT	
FRONT PORCH	89 SQFT	
SIDE STOOP	25 SQFT	

Floor Plan/Exteriors Model 4: 3 Bed / 2 Bath "Bonsai"







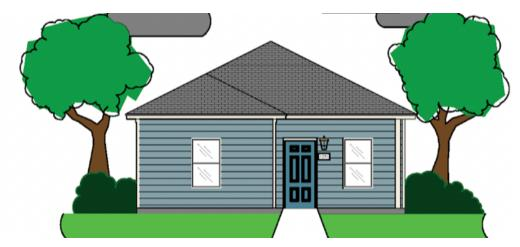


FLOOR PLAN (STANDARD)

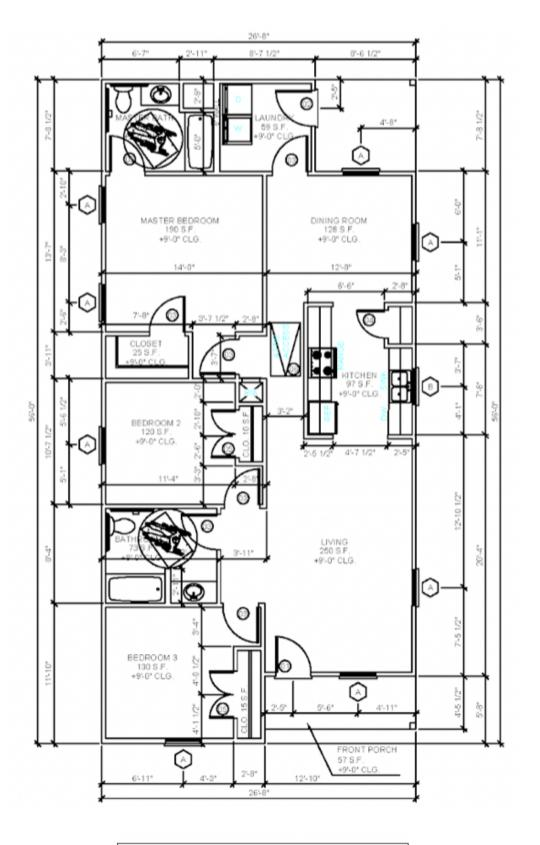
FOUR BEDROOM, TWO BATH		
LOCATION	SQUARE FOOTAGE	
FLOOR PLAN	1,457 S.F.	
FRONT PORCH	60 S.F.	
REAR STOOP	35 S.F.	

Floor Plan/Exteriors Model 5: 3 Bed / 2 Bath "Magnolia"





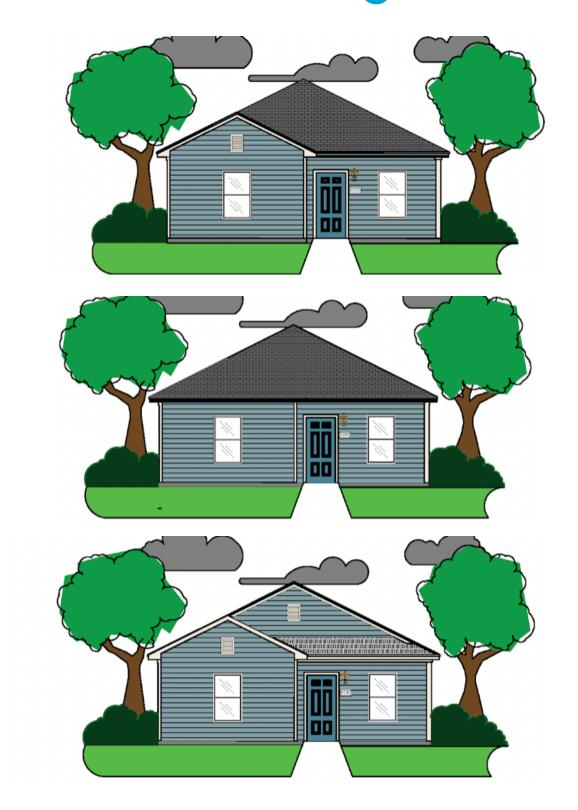


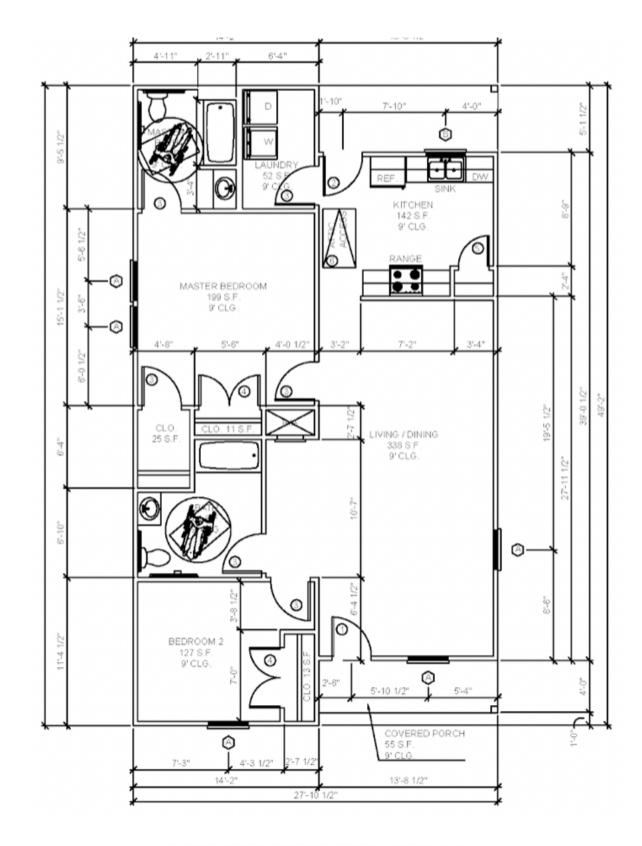


THREE BEDROOM, TWO BATH		
LOCATION	SQUARE FOOTAGE	
FLOOR PLAN	1,354 S.F.	
FRONT PORCH	57 S.F.	
REAR PORCH	66 S.F.	

10

Floor Plan/Exteriors Model 6: 2 Bed / 2 Bath "Augustine"





TWO BEDROOM, TWO BATH	
LOCATION	SQUARE FOOTAGE
FLOOR PLAN	1,231 S.F.
FRONT PORCH	55 S.F.
REAR PORCH	70 S.F.

Resilient Home Program

For more information, visit recovery.texas.gov/rhp

Participating Structural Composite Builder:

